

elasticsearch

(R) Evolution

Philipp Krenn

@xeraa





Developer 💞



Questions: https://sli.do/xeraa

Answers: https://twitter.com/xeraa





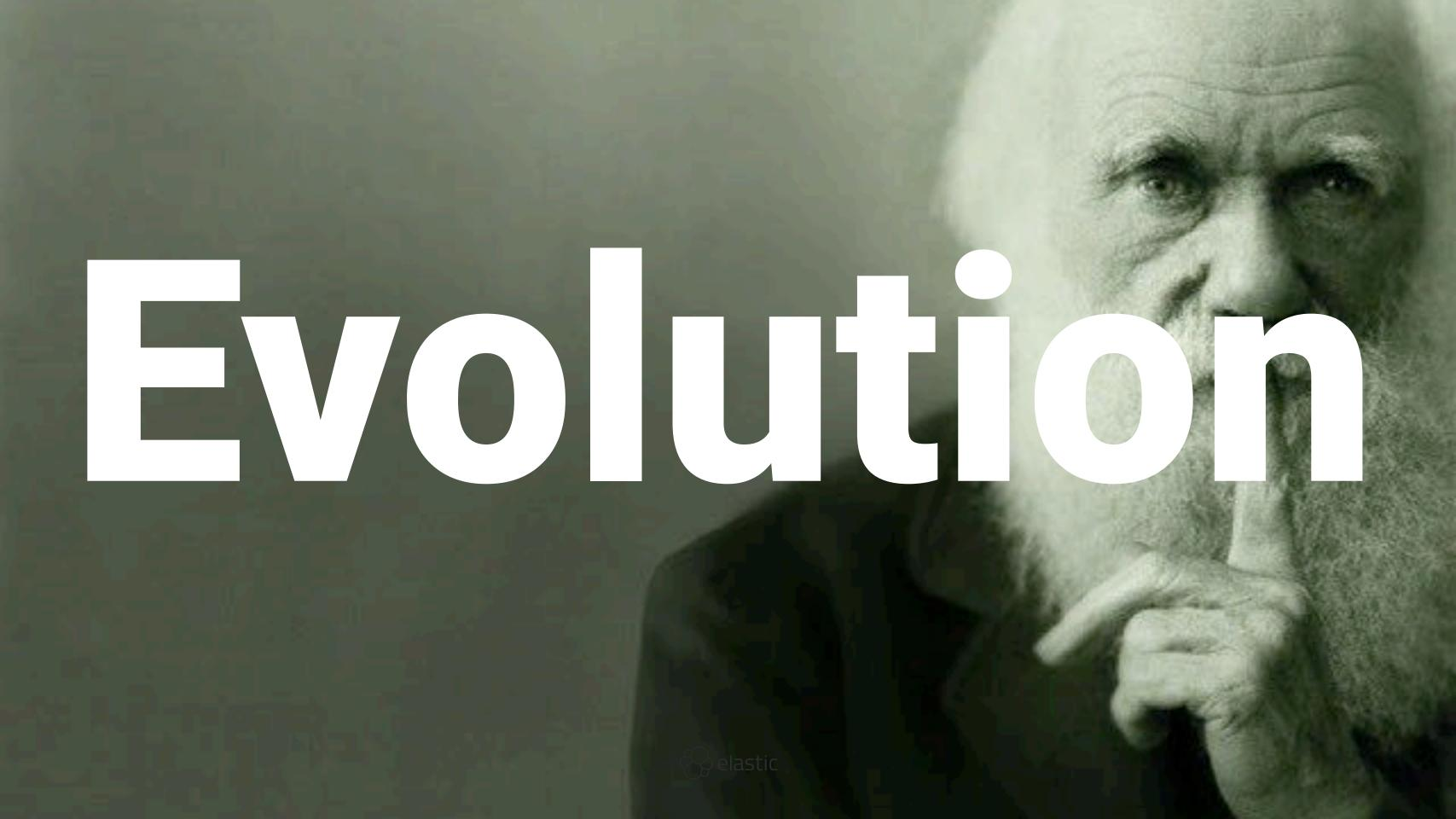
343 systems in ranking, June 2018

	Rank				Score		
Jun 2018	May 2018	Jun 2017	DBMS	Database Model	Jun 2018	May 2018	Jun 2017
1.	1.	1.	Oracle 🔠	Relational DBMS	1311.25 +	+20.84	-40.51
2.	2.	2.	MySQL	Relational DBMS	1233.69 +	+10.35	-111.62
3.	3.	3.	Microsoft SQL Server	Relational DBMS	1087.73	+1.89	-111.23
4.	4.	4.	PostgreSQL	Relational DBMS	410.67	+9.77	+42.13
5	5,	5.	Menga PB 🖽	Document store	343.70	☆1.67	+8.79
6		05.	rangendines.co	Referre	G 8 5 5 K	-(0	-1.86
7.	7.	1 9.	Redis 🔠	Key-value store	136.30	+0.95	+17.42
8.	1 9.	1 11.	Elasticsearch	Search engine	131.04	+0.60	+19.48
9.	₩ 8.	4 7.	Microsoft Access	Relational DBMS	130.99	-2.12	+4.44
10.	10.	₩ 8.	Cassandra H	Wide column store	119.21	+1.38	-4.91
11.	11.	J 10.	SQLite SQLite	Relational DBMS	114.26	-1.19	-2.44
12.	12.	12.	Teradata	Relational DBMS	75.77	+1.36	-1.55
13.	1 4.	1 8.	MariaDB 🔠	Relational DBMS	65.85	+0.85	+12.95
14.	4 13.	1 6.	Splunk	Search engine	65.78	+0.68	+8.26
15.	15.	4 14.	Solr	Search engine	62.06	+0.55	-1.55

343 systems in ranking, June 2018

	Rank				Score					
Jun 2018	May 2018	Jun 2017	DBMS	Database Model	Jun 2018	May 2018	Jun 2017			
1.	1.	1.	Oracle 🔠	Relational DBMS	1311.25	+20.84	-40.51			
2.	2.	2.	MySQL 🔠	Relational DBMS	1233.69	+10.35	-111.62			
3.	3.	3.	Microsoft SQL Server	Relational DBMS	1087.73	+1.89	-111.23			
4.	4.	4.	PostgreSQL	Relational DBMS	410.67	+9.77	+42.13			
5.	5.	5.	MongoDB 🖽	Document store	343.79	+1.67	+8.79			
6.	6.	6.	DB2 🔠	Relational DBMS	185.64	+0.03	-1.86			
7.	7.	1 9.	Redis 🔠	Key-value store	136.30	+0.95	+17.42			
8.	1 9.	1 1.	Elasticsearch 🔠	Search engine	131.04	+0.60	+19.48			
9.	4 8.	↓ 7.	Microsoft Access	Relational DBMS	130.99	-2.12	+4.44			
10.	10.	4 8.	Cassandra 🖽	Wide column store	119.21	+1.38	-4.91			
11.	11.	4 10.	SQLite 🖽	Relational DBMS	114.26	-1.19	-2.44			
12.	12.	12.	Teradata	Relational DBMS	75.77	+1.36	-1.55			
13.	1 4.	1 8.	MariaDB 🔠	Relational DBMS	65.85	+0.85	+12.95			
14.	4 13.	1 6.	Splunk	Search engine	65.78	+0.68	+8.26			
15.	15.	4 14.	Solr	Search engine	62.06	+0.55	-1.55			

- N 9. Redis
- 11. Elasticsearch
- 7. Microsoft Access
- 8. Cassandra



Strictness*



^{*}Demo



Bootstrap Checks

https://www.elastic.co/guide/en/elasticsearch/ reference/current/bootstrap-checks.html

Bootstrap Checks

- Heap size check
- File descriptor check
- Memory lock check
- Maximum number of threads check
- Maximum size virtual memory
- check
- Max file size check
- Maximum map count check
- Client JVM check
- Use serial collector check
- System call filter check
- OnError and OnOutOfMemoryError
- checks
- Early-access check
- G1GC check
- All permission check

Parameters & Configs



Rolling Upgrades*



^{*}Demo



Floodstage Watermark*



^{*}Demo



Low 85%

High 90%

Floodstage 95%

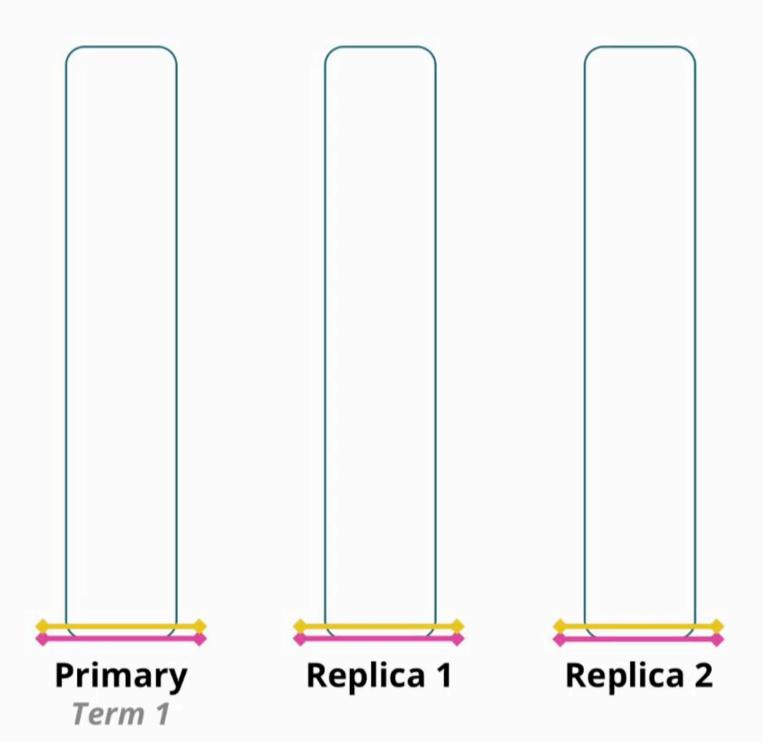


Sequence Numbers*



^{*}Demo





Global checkpoint Local checkpoint



Tradeoff

index.translog.retention.size: 512MB

index.translog.retention.age: 12h



Cross Datacenter Replication

6.x or 7.x



Types*

5.6 to 8.0



^{*}Demo



Why

Data types

Sparsity

Scoring



How

5.6 opt-in single type

6.x single type

7.x type optional in API

8.x no more types

https://www.elastic.co/guide/en/elasticsearch/reference/current/removal-of-types.html#_schedule_for_removal_of_mapping_types



Automatic Queue Resizing



Reject and Retry Instead of Long Queues

thread_pool.search.target_response_rate: 2s

Serving 50 requests/s

Queue size: 2 * 50 = 100



Adaptive Replica Selection

6.1 (enabled by default in 7.0)





C3: Cutting Tail Latency in Cloud Data Stores via Adaptive Replica Selection

Lalith Suresh, Technische Universität Berlin; Marco Canini, Université catholique de Louvain; Stefan Schmid, Technische Universität Berlin and Telekom Innovation Labs; Anja Feldmann, Technische Universität Berlin

https://www.usenix.org/conference/nsdi15/technical-sessions/presentation/suresh

Pick Best Shard

Exponentially Weighted Moving Average (EWMA)

Piggyback on responses to coordinating node



Shrink & Split*

5.0



^{*}Demo



Shrink

Combine shards by a factor





Split

Split into a factor of number_of_routing_shards

Not required in 7.0+

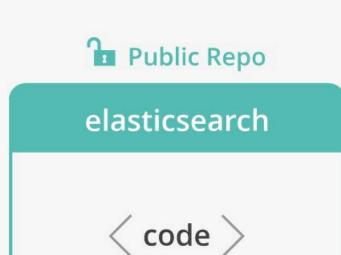


Open Code

6.3







License: Apache 2.0









OPEN

Enrichment

Data Collection Search Engine

Dashboard Visualizations Agents

Visualizations

Ingestions Enrichment

Distributed **Edge Collection**



Shards

7.0





Default: 1 Shard per Index

Oversharding



Simon Says

Use a single shard until it blows up



Beats: Rollover

Planning phase: size based, depends on ILM



JDK 11?

7.0



Can users upgrade?

Version for Java clients?



Low-level REST: independent (JDK 7)

High-level REST: JDK 11


Transport: deprecated



Benchmarks











Rally

https://elasticsearch-benchmarks.elastic.co



Conclusion



Don't be Shay to change



Strictness

Rolling Upgrades

Floodstage Watermark

Sequence Numbers

Types



Automatic Queue Resizing & Adaptive Replica Selection

Shrink & Split

Open Code

Default Shard Number

JDK 11





https://www.meetup.com/Elasticsearch-Berlin/

Thursday, June 14, 19:00, Springer Nature



Questions?

Philipp Krenn

@xeraa

